

Climate Change

Copernicus Climate Change Service (C3S)

Energy Seminar

C3S Enhanced Operational Global Service for the Energy Sector -Global













Global Electricity Demand Indicators

Sandra CLAUDEL EDF/R&D











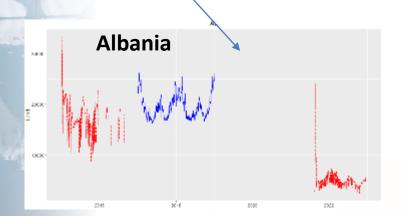
Demand data

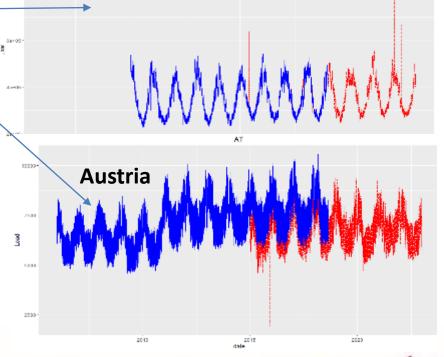
Norway

hange Hourly demand data for 39 countries

- 21 are quite correct
- 11 are very different and it will be difficult to use the oldest models

7 are unusable















Models developed when data are usable











Same models as in the previous contract

- Methodology: Generalized Additive Models
- Input Variables: T2m, GHI, WS, Calendar data

1980 2006 2018 2020 entso@ Trend estimation **Step 1**: Trend estimation Step 2: Model calibration Calibration (trend fixed) Step 3: Model validation Validation (trend fixed) Step 4: Data reconstruction Reconstruction (trend fixed) THE EUROPEAN UNION



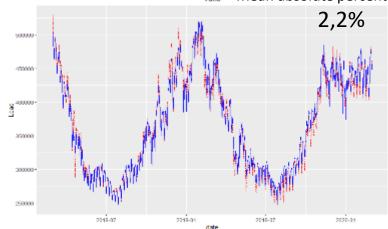
Method for Norway (example)

Mean absolute percentage error

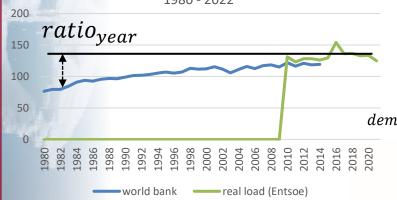
Same model as in 2019 ($Model_{NO}$):

Training: 03/2010 to 02/2018

Validation: 03/2018 to 02/2020



Annual demand 1980 - 2022



Problem: How to reproduce the trend in the past?

 $demand_{past} = \left(Model_{NO} \left(climate_{past}, etc... \right) - trend_component \right) \times ratio$



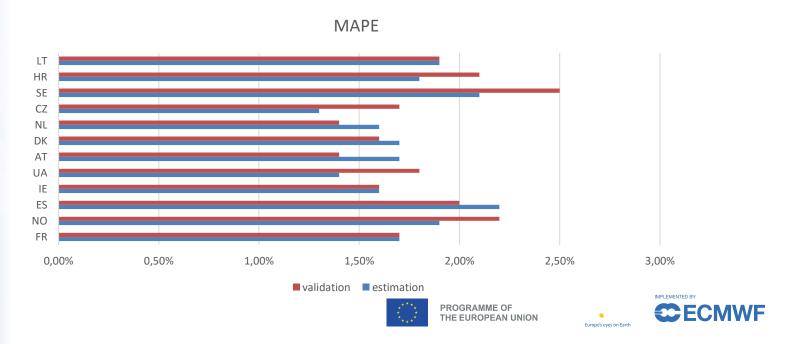






FIRST RESULTS BY COUNTRY

The training period is generally between 2006 and 2017 (depending on each country and on the quality of the data). The validation period is on 2018-2019 except for UA (we have only around 4 years of data including covid's period)





Work in progress

- > 12 countries handled
- For the countries with usable data: work in progress, should be completed soon (21 in total)
- A strategy will be defined for the countries showing different data according to the previous contract (11)
- Retrieval of data for other countries besides the 39 considered so far?
- To be decided together:
 - How do we handle the countries with unusable data?
 - What do we do for countries without demand data?
 - We may be running out of time to handle all countries, because of the data problems which had been underestimated









THANKS

Climate Change







